
www.planscape.co.uk

III ENSEMBLE

The **Ensemble** tables are perfect for small or conference meetings. With the variety of different tops and legs (panel, cylindrical or trumpet) options, you can create aesthetic meeting spaces and meet the employees needs.






ENSEMBLE I



T ENSEMBLE

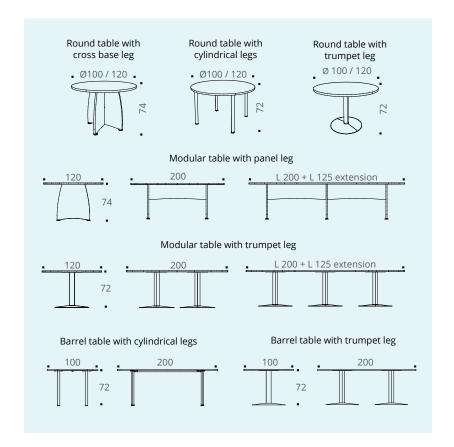






CHARACTERISTICS





ENSEMBLE I

Top

25 mm thick Structurex® melamine-coated top. 2 mm thick shock-proof ABS edging.







Leg

Trumpet leg made of steel with lacquered epoxy finish. Also available in version Structurex® panel leg or metal cylindrical leg.









TECHNICAL DESCRIPTION

- 25 mm thick Structurex® melamine-coated tops.
- · 2 mm thick shock-proof ABS edging.
- Round tops and modular table tops with 1 central part drilled cable port. Barrel top with 2 part drilled cable ports (one at each extremity of top).
- 25 mm thick Structurex® melamine-coated curved panel or cross legs. Adjustable screw feet of Ø 60 mm and 10 mm range to compensate for any unevenness in the floor.
- Metal cylindrical legs of Ø 50 mm, epoxy paint finish, adjustable screw feet.
- Metal trumpet leg, central column Ø 100 mm and round base Ø 660 mm, epoxy paint finish.
- Cut outs (65 x 65 mm) at the top and bottom of the column of the trumpet leg allow vertical cable management.

ENSEMBLE













Tops and legs MFC finishes

ROUND TABLES - Structurex® legs

	Dim. (cm)	Ref.	Leg finish	Top finish
Round tables with Structurex® cross base leg (seats 3/4 people) H 74 cm	Ø 100 Ø 120	DN70 DN71	+	+

MODULAR TABLES - Structurex[®] legs

The modular tables are composed of multiple tops which will not have continuity of grain when placed next to each other.

	Dim. (cm)	Ref.	Leg finish	Top finish
Modular tables* with Structurex® panel leg (seats 6/8 people) H 74 cm * Not available in Cedar finish	D 120 / L 200	BJ46	+	+
	L 125 extension (seat 4 people)	Вј47	+	+













Tops MFC finishes















	Dim. (cm)	Description	Ref.	Leg finish	Top finish
Round tables with cylindrical legs (seat 3/4 people) / H 72 cm	Ø 100 Ø 120	Top fitted with 1 central part drilled cable port	DN72 DN73	+	+
Round tables with trumpet leg (seat 3/4 people) / H 72 cm	Ø 100 Ø 120	Top fitted with 1 central part drilled cable port	DR32 DR33	+	+

DN76

BARREL TABLES - metal legs





WITHOUT TOP ACCESS HATCH **DOUBLE OPENING TOP ACCESS HATCH** Description Leg finish Top finish Leg finish Top finish Ref.

Barrel table with cylindrical legs (seat 6/8 people)

Barrel table with trumpet legs

D 100 / L 200 / H 72 cm

D 100 / L 200 / H 72 cm

(seat 6/8 people)



Top fitted with 2 part drilled cable ports

top

Top fitted with 2 part drilled cable

ports. Metal stiffener under the

DR35

DR34

DR36

MODULAR TABLES - metal legs

The modular tables are composed of multiple tops which will not have continuity of grain when placed next to each other.

	Dim. (cm)	Ref.	Leg finish	Top finish
Modular tables* with trumpet legs (seat 6/8 people) H 72 cm * Not available in Cedar finish	D 120 / L 200	DR37	+	+
	L 125 extension (seats 4 people)	DR38	+	+