
www.planscape.co.uk






The **Fifty-Full** reception counter is a new, more complete and more modular version of the Fifty-Fifty. Equipped with high and low modules, this new, modern and functional reception counter is especially well-suited to welcome DDA wheelchair users.



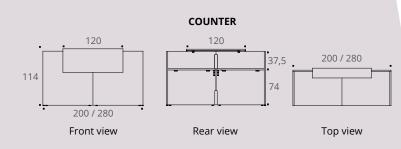




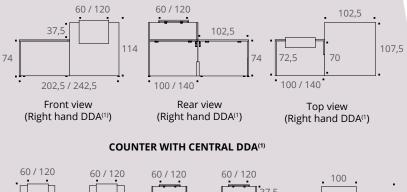


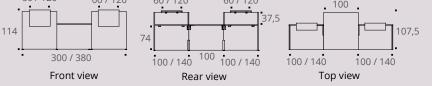
Characteristics

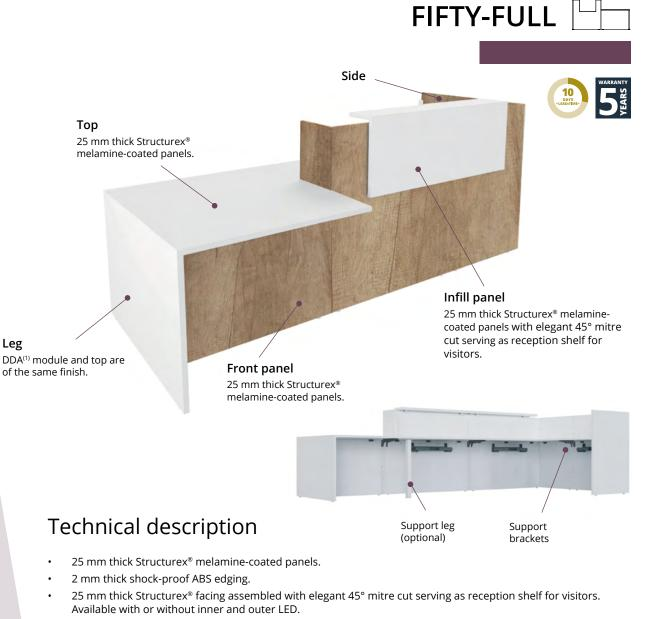




COUNTER WITH RIGHT OR LEFT HAND DDA⁽¹⁾







- All worktops are fitted with two Ø 80 mm part drilled cable ports for cable management.
- Corner or intermediate modules can be added to the reception counter to adapt to changing requirements (fixing and juxtaposition by brackets and connecting plates), to ensure mobility and ergonomics of use.

(1) DDA = Disability Discrimination Act.









Single counters

| | | Description | Dim. (cm) | Ref. | + Front panel + side finishes | + Top + infill finishes |
|---|--------------|-------------|-----------|------|----------------------------------|----------------------------|
| Reception counters D 77 / H 114 / L 200 cm Infill panel L 120 cm | · 120 200 | Without LED | L 200 | DM56 | + | + |
| | | With LED | L 200 | DM57 | + | + |
| Reception counters D 77 / H 114 / L 280 cm Infill panel L 120 cm | 120 | Without LED | L 280 | DM58 | + | + |
| | | With LED | L 280 | DM59 | + | + |

Counters with central DDA⁽¹⁾

| | | Description | Dim. (cm) | Ref. | + Front panel + side finishes | + Top + infill finishes |
|--|-----------|-------------|-----------|------|----------------------------------|----------------------------|
| Reception counters D 107,5 / H 114 / L 300 cm Infill panel L 60 cm | 60 300 | Without LED | L 300 | DM60 | + | + |
| | | With LED | L 300 | DM61 | + | + |
| Reception counters D 107,5 / H 114 / L 380 cm Infill panel L 120 cm | 120 | Without LED | L 380 | DM62 | + | + |
| | | With LED | L 380 | DM63 | + | + |

(1) DDA = Disability Discrimination Act.

How to order ? Complete the reference with the chosen finish. Ex : single reception counter L 200 cm, without LED, **Bleached Oak** MFC finish = DM56 + $\begin{bmatrix} N & \\ & I \end{bmatrix}$



MFC finishes

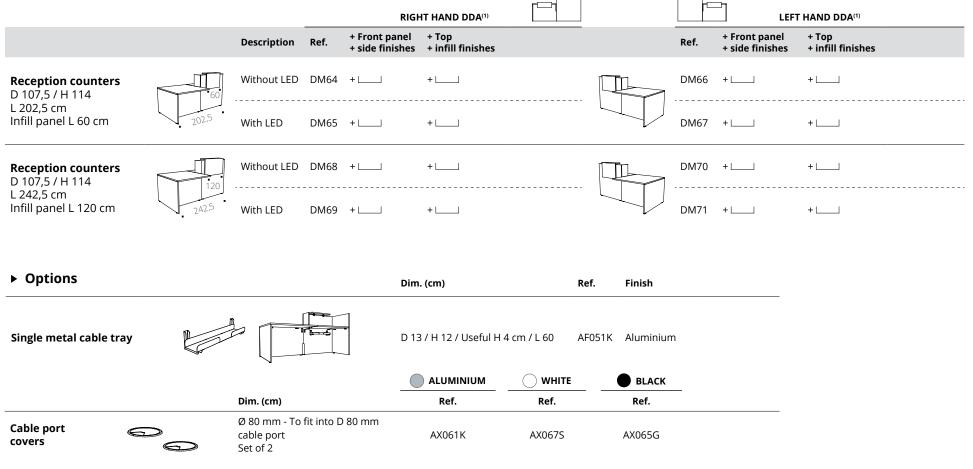








Counters with right or left hand DDA⁽¹⁾



(1) DDA = Disability Discrimination Act.

How to order ? Complete the reference with the chosen finish.

Ex : reception counter L 202,5 cm, without LED, left hand DDA, White MFC finish front panel and side, Timber MFC finish top and infill = DM66 + | S | M |









Extensions

| | | Dim. (cm) | Ref. | + Front panel finish | + Top finish |
|---|-------------------------------------|----------------------------------|--------|----------------------|--------------|
| High intermediate units D 72,5 / H 109 cm Must be placed as an intermediary | unit | Extension L 10 Extension L 14 | | + [] + [] | + |
| Intermediate DDA ⁽¹⁾ unit D 107,5 / H 109 cm Must be placed as an intermediary | unit | L 100 | DM74 | + | + |
| End DDA ⁽¹⁾ unit D 107,5 / H 109 cm Must be placed at the end of recept counter, right or left hand | L 102,5 | DM75 | + | + | |
| ► Options | | | | BLACK | |
| | Dim. (cm) | Ref. | Ref. | Ref. | |
| Square support leg | 50 x 50 For H 74 unit | DN011K | DN017S | DN015G | |
| Single metal cable tray | D 13 / H 12 / Useful H 4 cm L 60 | AF051K | | | |

(1) DDA = Disability Discrimination Act.

How to order ? Complete the reference with the chosen finish.

Ex : high intermediate unit, extension L 140 cm, Black front panel MFC finish, Timber MFC finish top = DM73 + G I M J









Extensions

| | | Dim. (c | m) Ref. | | Front panel side finishes | + Top finish | |
|---|---|----------------|-------------------|---------------|------------------------------|-----------------|--|
| Left hand return units D 72,5 / H 109 cm | | L 100 L 140 | DM76 DM77 | | | + [] + [] | |
| Right hand return units D 72,5 / H 109 cm | | L 100 L 140 | DM78 DM79 | | | + [] | |
| Infill panel D 20,2 / H 47 cm | Without LED | L 60 L 120 | BY253 BY273 | | | + [] | |
| (to be placed on an intermediate high module or return module) | With LED | L 60 L 120 | BY263 BY283 | | | + | |
| Options | Dim. (cm) | | ALUMINIUM Ref. | WHITE Ref. | BLACK Ref. | | |
| Cable port covers | Ø 80 mm - To f D 80 mm cable Set of 2 | | AX061K | AX067S | AX065G | | |
| Metal screen support For maximum 20 inch screen | D 18 / H 22,5 / | L 24 | | | BY295G | | |

How to order ? Complete the reference with the chosen finish. Ex : left hand return unit L 100 cm, **Black** MFC finish front panel and side, **Nebraska Oak** MFC finish top = DM76 + **G F**