Mobili Seating Range

Contents

Task Seating		Executive Seating	
Nero	6	Aquila	18
Verdi	10	Libra	20
Zel	12	Memphis	22
Touch	14	Otto	24
Spirit	16	Encore	26


eating	Visitor and Caf	Visitor and Cafe Seating	
18	Edith	36	
20	Eva	38	
23	Harriet	40	
25	Grace	42	
27	Elba	44	
28	Aria	46	
30	Norma	48	
32	Emily	50	
34			
	18 20 23 25 27 28 30 32	Edith Eva Eva Harriet E5 Grace E1ba Aria Norma Emily	

Soft Se	eating	Tables	
Papa	54	Flick	70
Auriga	56	Spin	71
Avenue	58	Cuban	72
Ad-Hoc	60	Paris	73
Zone	62	Rio	74
Snug	67	Cruise	<i>7</i> 5
		Pitch	76
		Loop	77

Mobili is committed to furnishing innovative solutions to a continuously evolving workplace. Our design team is full of passionate and creative people, all committed to surpassing expectations. By adopting a fresh approach we have gained an enviable reputation for the quality of our products and continue to deliver inspired, well designed solutions. Our seating portfolio delivers on design, ergonomics and attention to detail. With workplaces changing and collaborative work environments proving to be the popular choice, flexibility is the key. Our seating ranges have been designed to help you easily adapt your workplace, in line with the needs of your workforce. Vision, versatility and value are essential in a business where workplaces are being redefined with increasing fluidity.







Nero





Verdi









Touch





Spirit







Aquila



Libra





Memphis





Otto





Encore





Visita



Sienna





Felix





Class





Edith





Eva








Harriet



Grace





Elba











Norma







Emily





Emily











Auriga






Avenue





Ad-Hoc








Zone















Flick





Cuban

Paris





Rio

Cruise





Pitch

Loop

77

















Standards

All products are designed in accordance with the following standards:

BS EN 1335-3:2009	Office furniture.	Office work chair	. Safety test methods

BS EN 1335-2:2009 Office furniture. Office work chair. Safety requirements for users weighing up to 110Kg and used for up to

8 hours a day

Office furniture, Office work chair, Dimensions, Determination of dimensions BS EN 1335-1:2000

Ergonomic requirements for office work with visual display terminals (VDT's). Workstation layout & postural BS EN ISO 9241-5:1999

requirements

General contract use m eeting room and cafeteria chairs - structural testing BS EN 16139:2013

Office furniture. Specification for performance requirements and tests. Office pedestal seating for users weighing up to 150 kg and used up to 24 hours a day. BS 5459-2:2000 + A2:2008

BS 7176:2007 + A1:2011 Specification for resistance to ignition of upholstered furniture for non-domestic seating by testing composites









