







# **Optima**Plus

Optima Plus has been designed with emphasis on wire management solutions. The design enables the swift and effective installation of desk top hardware via discreet apertures in the modesty panels and removable rises within the leg upright.



At Elite we continuously invest in design and manufacturing technology to enhance modern and innovative product solutions.

John Hull Managing Director



# **Technical Specifications**



Floor to desk top access via a removable leg cover plate



Removable cable covers allows access to the leg frame vertical channel



Accessories compatible with all Optima Plus desking



Rigid underframe for strength and stability



Modesty panel cable apertures with removable inserts for easy access



Corner leg cable access on Crescent, Symmetrical & 120° workstations



Stylish Square Cable Ports shown with optional desk dividing screens





### **Rectangular Desking**

A traditional shape is the rectangular desk. Grouped in multiples, or simply as an individual workstation, this simple design will blend into any office. Shown with contrasting mfc finishes and seperation screens.



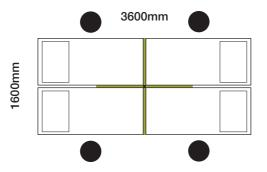
#### Shown:

OPR18 DMPF SU8X8ST+CAM DSS8R 4DLP4	
GTSSRAL/GA2	

1800mm Rectangular Desk 3 Drawer Mobile Pedestal 90° Desk High Storage Unit With Camber Handles 800mm Rectangular Fabric System Screen Screen Link Post

Giano High Back Task Chair With Adjustable Arms Aluminium Base Synchronised Anti-Shock Mechanism Wenge MFC Ash MFC Wenge MFC Lucia: Madura YB156

Xtreme Plus: Adobo YS165





ć



### **Bow Fronted Rectangular Desking**

LinHel otve yti peca

This modern design allows for an informal meeting area at the front of the desk. The slight curve subtly creates a managerial position with the addition of a meeting facility, for instances where a meeting extension space is limited. Shown with optional brilliant white leg plates.

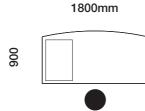
> A +Lalin 0 AP PAL-IIII. S STE D. ..... AE Bantintom A SICTIFIECH.

Objectified.

Shown:

OPRB18 DMSF SHSU SSC12ST SSC16ST MS10/1 MPCR10	1800mm Bow Fronted Rectangular Desk 3 Drawer Steel Mobile Pedestal Single Sided Desk High Mobile Storage Unit 1200mm High System Storage Unit 1600mm High System Storage Unit System Storage Unit Standard Shelf System Storage Unit Pull Out Vertical Filing Cradle	White MFC White MFC Walnut MFC Walnut MFC
EEBL	Enna Executive High Back Manager Chair Tilt Mechanism With Lockable Back Angle Adjustment Anti-Shock For Seat Back	Black Leather
EMBLG	Enna Executive Meeting Chair With Glides Tilt Mechanism With Lockable Back Angle Adjustment Anti-Shock For Seat Back	Black Leather


N.B. White Leg Plates Are Available As An Optional Extra












# **Radius Executive Desking**

This Radius desk provides executive style and individuality, denoting senior personel. Shown with optional black leg plates.



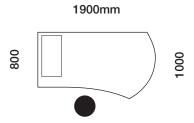
Shown:		
OPRE19RH DMP4/N RT12	Radius Executive Desk Narrow 4 Drawer Mobile Pedestal 1200 Diameter Meeting Table	Cherry Cherry Cherry
EEBL	Enna Executive High Back Manager Chair Tilt Mechanism With Lockable Back Angle Adjustment Anti-Shock For Seat Back	Black L
EMBLG	Enna Executive Meeting Chair With Glides Tilt Mechanism With Lockable Back Angle Adjustment Anti-Shock For Seat Back	Black L

N.B. Black Leg Plates Are Available As An Optional Extra

y MFC y MFC y MFC

Leather

Leather





# **Crescent Desking**

Crescent desking provides the traditional layout suitable for most offices. With our sculptured desk top and various sizes, coupled with dividing privacy screens and pedestals, this traditional layout will create numerous configurations.



#### Shown:

	DPC18LH DPC18RH DMPF DHPF SSS18RAW DSS12RAW DLP4	1800mm LH Crescent Workstation 1800mm RH Crescent Workstation 3 Drawer Mobile Pedestal 3 Drawer Desk High Pedestal 1800mm Rectangular Acrylic System Screen 1200mm Rectangular Acrylic System Screen Screen Link Post	
G	GTSRAL/GA2	Giano High Back Task Chair With Adjustable Arms Aluminium Base Synchronised Anti-Shock Mechanism & Ratchet Back	

White MFC White MFC White MFC White MFC White Acrylic White Acrylic

3240mm 3600mm

Xtreme Plus: Lombok YS159



### **Crescent Workstation**

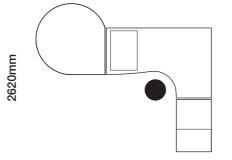
Suitable for a managerial or executive position, the Crescent workstation provides space and ergonomics for the user. Shown with optional Teardrop meeting table and Side filing unit.



#### Shown:

OPC18RH	1800mm RH Crescent Workstation	Ash MFC
DMPF	3 Drawer Mobile Pedestal	Ash MFC
SF2/6LH	Side Filing Unit With Overhanging Top	Ash MFC
TD12LH	1200mm LH Diameter Teardrop Meeting Table	Ash MFC
OSUD16/6	1600mm Desk High Combi Storage Unit	Ash MFC
2LGP	TFT Screen Monitor Arm	
BOLTT	TFT Screen Monitor Arm Bolt Through Desk Fixing	
CPU	CPU Holder	
GTSRAL/GA2	Giano High Back Task Chair With Adjustable Arms Aluminium Base	
	Synchronised Anti-Shock Mechanism & Ratchet Back	Xtreme Plus: Havana YS009
VSC	Vela Stacking Chair	Xtreme Plus: Orchilla YS167

IFC IFC IFC IFC IFC







### **Bow Fronted Crescent Workstation**

This executive suite is created with the addition of a bow extension meeting table and curved desk high pedestal. This colour combination of contrasting melamine finishes adds a unique look to todays office design.

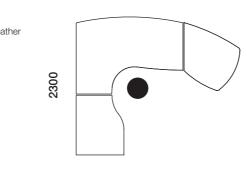


#### Shown:

OPCB18LH DHPF/8L+BOW BEXT RH 2LMP BOLTT	1800mm Bow Fronted Crescent Workstation 3 Drawer Desk High Pedestal With Curved Overhanging Top With Bow Handle Bow Extension Meeting Table TFT Screen Monitor Arm TFT Screen Monitor Arm Bolt Through Desk Fixing	Oak MFC Walnut MF Walnut MF
EEBL	Enna Executive High Back Manager Chair Tilt Mechanism With Lockable Back Angle Adjustment Anti-Shock For Seat Back	Black Leat
EMBLG	Enna Executive Meeting Chair With Glides Tilt Mechanism With Lockable Back Angle Adjustment Anti-Shock For Seat Back	Black Leatl



#### ather



112 Z	T. T.			
the state of the s				
				5
		7		





### **Radius Crescent Workstation**

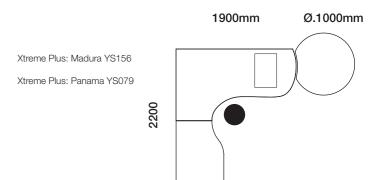
This executive workstation provides a generous desk area, coupled with a 2 drawer desk high pedestal and an Eclipse Mobile Meeting Table. This configuration undoubtably creates an individual working space.



Shown:

OPRC19LH MET10 DMPF DHP2/8L FC3 FC4 2LMP BOLTT	1900mm Radius Crescent Workstation Mobile Eclipse Extension Meeting Table Mobile Pedestal 2 Drawer Desk High Pedestal With Curved Overhanging Top 3 Drawer Filing Cabinet 4 Drawer Filing Cabinet TFT Screen Monitor Arm TFT Screen Monitor Arm Bolt Through Desk Fixing
GTSSRAL/GA2	Giano High Back Task Chair With Adjustable Arms Aluminium Base Synchronised Anti-Shock Mechanism With Sliding - Seat & Ratchet Back
GMS	Giano High Back Meeting Chair On Cantilever Base With Arms

Ash MFC Ash MFC White MFC Ash MFC Ash MFC Ash MFC







# Symmetrical Desking

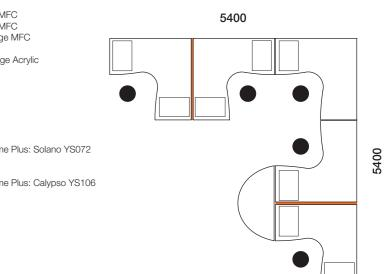
Symmetrical desks offer the user additional working space with ergonomic benfits. Shown with optional acrylic dividing screens and meeting extension.

F		

Shown:

OPSC18 DMPF OPSCMT16 DSS18MA/O	1800mmx1800mm Symmetrical Desk - 800mm Ends 3 Drawer Mobile Pedestal Meeting Extension 1800mm Rectangular Acrylic System Screen	Ash MF Ash MF Wenge
2LMP BOLTT	with Management Rail TFT Screen Monitor Arm TFT Screen Monitor Arm Bolt Through Desk Fixing	Orange
GTSSRAL/GA2	Giano High Back Task Chair With Adjustable Arms Aluminium Base Synchronised Anti-Shock Mechanism With Sliding - Seat & Ratchet Back	Xtreme
GMS	Giano High Back Meeting Chair On Cantilever Base - With Arms	Xtreme





# Single Wave Desking

A Single Wave desk provides additional work surface for the user. This design allows the offsetting of the PC, allowing the user more surface area in which to work. A meeting extension provides an additional surface for use as a meeting point or as a storage area for printers.



#### Shown:

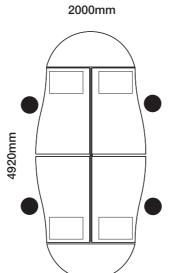
OPW18RH OPW18LH DMPF OPSCMT16 DSS18W 4DLP4 SF2/6	1800mm RH Wave Desk (800-1000mm ends) 1800mm LH Wave Desk (800-1000mm ends) 3 Drawer Mobile Pedestal Meeting Extension 1800mm Wave Fabric System Screen Screen Link Post Side Filing Unit	
GTSSRAL/GF1	Giano High Back Task Chair With Fixed Arms Aluminium Base Synchronised Anti-Shock Mechanism & Ratchet Back	
VSC	Vela Stacking Visitor Chair	

Beech MFC Beech MFC Beech MFC Silver MFC Lucia: Steel YB095

#### Beech MFC

Xtreme Plus: Osumi YS171

Special

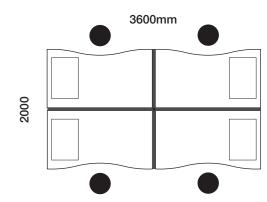








Ash MFC Ash MFC Ash MFC Lucia: Havana YB009 Lucia: Havana YB009



Xtreme Plus: Havana YS009



### 120° Desking Desking

The 120° footprint is ideal for departments and teams where interaction and communication is required. Best suited when configured in clusters/groups of 3,6,9 or any multiples of 3.



#### Shown:

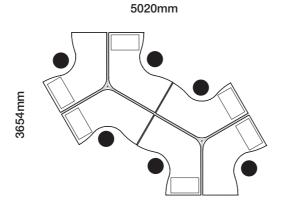
OP120	12
DMPF/N+BOW	3 E
DSS120W	Wa
3DLP4	De
BS18	18
SSCG20+BOW	20
	- A

120° Workstation 3 Drawer Narrow Mobile Pedestal With Bow Handles Wave Fabric System Screen Desk Mounted System Screen Linking Post 1800mm High Open Fronted Bookcase 2000mm High Storage Unit With Opaque Glass Doors - And Bow Handles

GTSSRAL/GA2 Giano High Back Task Chair With Adjustable Arms Aluminium Base Synchronised Anti-Shock Mechanism With Sliding - Seat & Ratchet Back Beech MFC Beech MFC Lucia: Adobo YB165

Beech MFC Beech MFC

Xtreme Plus: Adobo YS165









# Kidney Desk

Available in two sizes, this desk lends itself to a contemporary office layout or a reception desk. This individuals desk can easily accommodate a reception shelf if required, shown here as a alternative to glass shelving.



#### Shown:

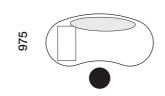
OPK20 DMP4/N RS14 SSC20ST MS10/1 MPCR10 GCT7

GTSSRAL/GA2

2000mm Kidney Desk
 3 Drawer Narrow Mobile Pedestal
 1400mm MFC Reception Shelf
 2000mm High System Storage Unit
 System Storage Unit Standard Shelf
 System Storage Unit Pull Out Vertical Filing Cradle
 Clear Glass Triangular Coffee Table
 A2 Giano High Back Task Chair With Adjustable Arms
 Aluminium Base
 Synchronised Anti-Shock Mechanism With Sliding
 Seat & Ratchet Back

Ash MFC Ash MFC Silver MFC Ash MFC

Xtreme Plus: Solano YS072








# **Radius Reception Desking**

This is the most important area of your business, and where first impressions count. The radius reception desk is designed as a stand-alone module and can be configured as a twin unit. Simple clean curves are enhanced by the optional glass reception shelf.



#### Shown:

OPRR20	2000mm Radius Reception Desk	Wh
DMPF/N+SLB RSG14	3 Drawer Narrow Mobile Pedestal With Slab Handles 1400mm Glass Reception Shelf	Wh
OSUD16/6+SLB CGT	Desk High Combi Storage Unit With Slab Handles Clear Glass Rectangular Coffee Table	Wh
EEMBL	Enna Executive Medium Back Manager Chair	

White MFC White MFC White MFC

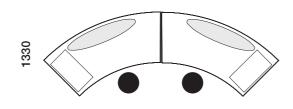
Black Leather

Enna Executive Medium Back Manager Chair Tilt Mechanism With Lockable Back Angle Adjustment Anti-Shock For Seat Back

Capri One Seater Chair


CRC

Cream Leather Effect









# **Reception Desk**

This corner Reception Desk creates a unique focal point to any reception area. Customer/visitor access is available on both sides of the unit. Optional glass shelving can enhance the look and create a practical and modern look.



OPRD RH RSG RH GCT1B

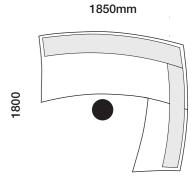
Reception Desk Reception Glass Shelf Smoked Glass Coffee Table

Ash MFC

GTSAL/GA2

Giano High Back Task Chair With Adjustable Arms Aluminium Base Synchronised Anti-Shock Mechanism

Xtreme Plus: Adobo YS165



# RECEPTION



# **Secretarial Return**

A Secretarial Return provides additional work surface space. Shown with Rectangular desk and glass reception shelf.




#### Shown:

OPSR RH OPR18 RSG14 OSU12/6	Secretarial Return RH Rectangular Desk 1400mm Glass Reception Shelf 1200mm Open Fronted Desk High Storage Unit	Ash MF Ash MF Ash MF
GCT8	Clear Glass Oval Coffee Table	7.01111
GTSSRAL/GA2	Giano High Back Task Chair With Adjustable Arms Aluminium Base Synchronised Anti-Shock Mechanism With Sliding - Seat & Ratchet Back	Xtreme

sh MFC sh MFC sh MFC

Xtreme Plus: Havana YS009











# **Square Linking Panel**

Linking desking together in either a 2 way configuration (shown) or 3 / 4 way



# **Linking Workstation**

Linking workstations provide a larger worksurface allowing computer peripherals such as printers to be positioned there. Alternatively the larger Linking workstations allow a workable space.



#### Shown:

OPLU8L OPR18 DMPF

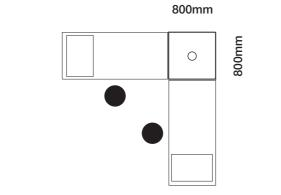
GTSSRAL/GA2

Giano High Back Task Chair With Adjustable Arms Aluminium Base Synchronised Anti-Shock Mechanism

Square Link Panel Rectangular Desk 3 Drawer Mobile Pedestal

Ash MFC Wenge MFC Ash MFC

Xtreme Plus: Adobo YS165



#### Shown:

Linking Workstation Rectangular Desk 3 Drawer Mobile Pedestal OPLW8/6 OPR18 DMPF Giano High Back Task Chair With Adjustable Arms Aluminium Base GTSSRAL/GA2 Synchronised Anti-Shock Mechanism

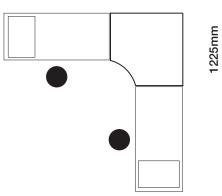
Ash MFC Wenge MFC Ash MFC

37

1225mm



Xtreme Plus: Adobo YS165





### Height Adjustable Desking

In accordance with mandatory DDA regulations, our height adjustable desks and workstations can offer a variety of mechanisms from fully electrically powered height adjustable desks with memory control, to crank handle/manually adjustable desks.



#### Shown:

OPR18HA PC8A0

PC8AU

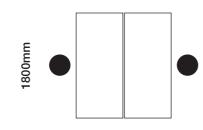
 Manual Rectangular Height Adjustable Desk
 Ash MFC

 A0 Plan Chest - 8 Drawer
 Ash MFC

GTSSRAL/GA2 Giano High Back Task Chair With Adjustable Arms Aluminium Base Synchronised Anti-Shock Mechanism With Sliding - Seat & Ratchet Back

Xtreme Plus: Lobster YS076

Please Contact Sales For More Information







# **Open Fronted Pedestal Storage Unit**

Introducing the Open Fronted Pedestal Storage Unit providing the ideal personal storage area to complement the Optima Plus desking. Suitable for lever arch or boxfiles.



Shown:
--------

OPR16 DHPF+BAR DHPSU/8 LSS14MA/GX

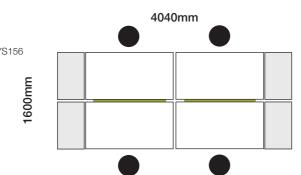
GTSSRAL/GA2

1600mm Rectangular Desk 3 Drawer Desk High Pedestal With Bar Handles Desk High Pedestal Storage Unit 1400mm Rectangular Acrylic with Management Rail

Giano High Back Task Chair With Adjustable Arms Aluminium Base Synchronised Anti-Shock Mechanism

Ash MFC Ash MFC Ash MFC Green Acrylic





#### Shown:

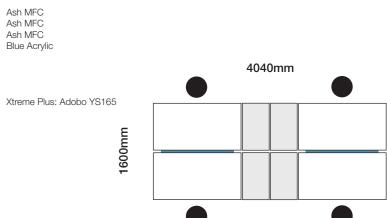
OPR16 DHPF+BAR DHPSU/8 LSS14MA/BX	1600mm Rectangular Desk 3 Drawer Desk High Pedestal With Bar Handles Desk High Pedestal Storage Unit 1400mm Rectangular Acrylic System Screen with Management Rail
GTSSRAL/GA2	Giano High Back Task Chair With Adjustable Arms

Ash MFC Ash MFC Ash MFC Blue Acrylic

Aluminium Base Synchronised Anti-Shock Mechanism

41







### **Conference Table**

This contemporary meeting/conference table is supported by two circular pedestal bases. Available in two sizes to cater for up to 8 persons.



#### Shown:

OPCONF1CA SU12/6 TCG12+BOW 2000mm x 1200mm Conference Table 1200mm Desk High Storage Unit 1200mm Glass Fronted Top Storage Unit With Sliding Doors With Bow Handles Ash MFC Ash MFC Ash MFC



1600mm x 800mm Single D End Meeting Table

Giano High Back Meeting Chair On Cantilever Base With Arms

OPDMT16

GMS

2000mm





This meeting table offers smooth lines and curves to soften the look and feel. The top is supported by I-Frame legs and integrated modesty panel.

> Ash MFC (treme Plus: Havana YS00

1600mm

mm

õ





Flush fitment when not in use

### **Conference Table with Square Base**

This option offers wire management via the two square bases. The upright base comes complete with cable ports allowing floor to top power and data access. The square base is equipped with height adjustable feet. Shown with optional power and data module.



Module becomes flush and fully operational

#### 2000mm



# **Conference Table**

The Conference Table is consistent with the Optima Plus cantilever leg design. Available in various tables to cater for any boardroom or meeting space. This modern design I frame table with anti-glare melamine will provide the comfort and shape to enhance productivity.



OPCONF2 SU8/6

EMBLG

3400mm x 1200mm Conference Table 800mm Desk High Storage Unit

Ash MFC Ash MFC

Enna Executive Meeting Chair With Glides Tilt Mechanism With Lockable Back Angle Adjustment Anti-Shock For Seat Back Black Leather

h MFC

3400mm



47



### Wire Management Tray

A simple way of carrying cables across singular and multiple runs of desking.

Our optional wire management tray can be retro-fitted to new or existing Optima Plus desking.

The tray provides a platform for our 2,3 and 4 gang socket modules and weiland cabling, bringing power and data to desktop level through the desktop cable ports







seating.

Our in house design spacial planning service will create the very best cost effective solution for your business.

A thorough analysis of every departments furniture needs will be carefully planned providing you with a economic solution to desking, storage and

Using the very latest CAD planning and visualisation software we can accurately provide stunning 2d plans and 3d visuals.

### Wood Finishes, Handle Suits & Paint Options

### **Desking Styles**

Optima Plus is available in a comprehensive range of desk design and sizes to cater for multiple or individual use.

#### Optima Plus holds the solution for every office application.



Desk

D Ended Desk

Radius Executive Desk

Crescent Workstation

Bow Fronted Crescent

Radius Crescent Workstation

Workstation

Symmetrical Crescent

Workstation

Bow Fronted Rectangular



120° Workstation

Kidney Desl

Radius Reception Desk

Reception Desk

Secretarial Return

Height Adjustable Rectangular

Desk - Contact Sales

Linking Workstations





Square Link Panel



Meeting Extension



120° Workstaion Meeting Extension



Double Wave Meeting Extension

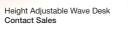








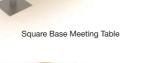




I Frame Double D End Meeting Table

Circular Base Meeting Table

I Frame Single D End Meeting Table



2400mm Conference Table





4800mm Conference Table





Seating





Please Note: In accordance with our policy of continued development, specifications of furniture may change without prior notice.

Please Note: Whilst every effort has been made to ensure the correct colours in illustrations in this document, there may be a slight